





Oral enzyme combination with two proteases and a flavonoid specifically targeted at patients with signs of musculoskeletal inflammation





CLINICALLY EFFECTIVE

Evidence-based alternative and/or complementary treatment for improving symptoms of inflammation



SAFE FOR LONG TERM USE

Natural ingredients in Wobenzym® are established as safe for long-term use, with solid clinical evidence demonstrating superior safety profile compared to NSAIDs

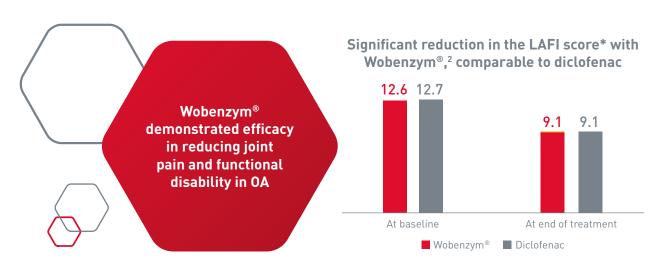


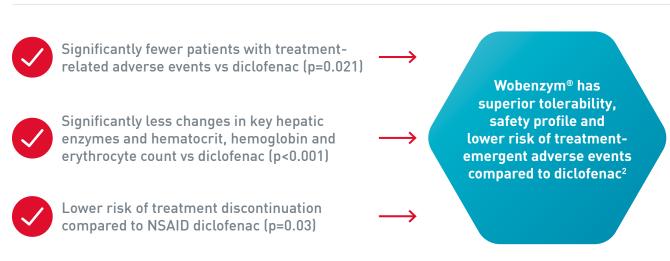
GASTRIC PROTECTION

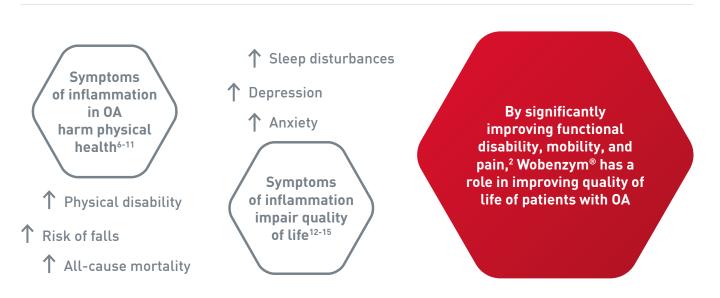
Formulated with specific encapsulation materials to efficiently protect active compounds in the gastric environment



WOBENZYM® HAS COMPARABLE EFFICACY TO NSAID DICLOFENAC IN **CHRONIC** INFLAMMATORY CONDITIONS SUCH AS OSTEOARTHRITIS (OA), AND A SUBSTANTIALLY MORE FAVOURABLE SAFETY PROFILE, 1-5 MAKING IT PARTICULARLY SUITABLE FOR LONG-TERM USE

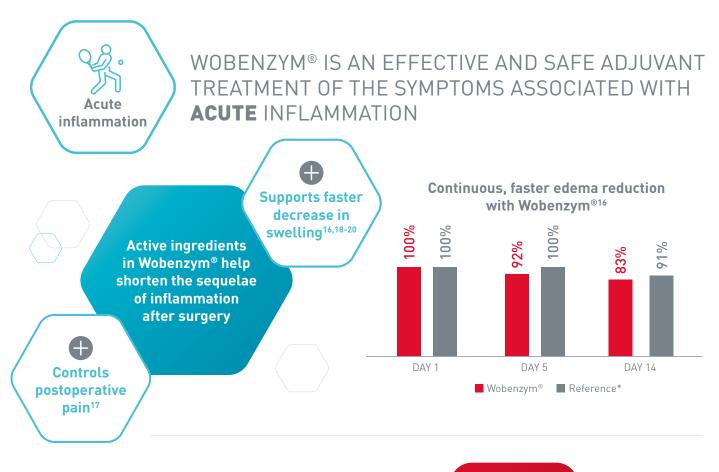


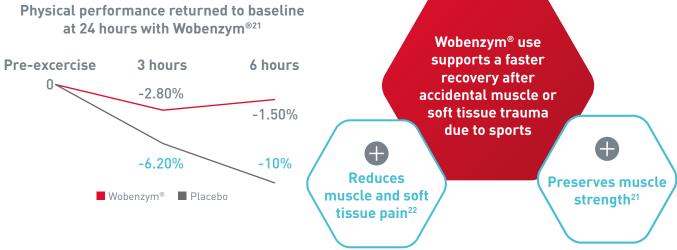




^{*}The LAFI is an internationally used validated patient questionnaire for the self-assessment of OA-related joint pain and functional disability in daily life, comprising three sections on the severity of pain, walking ability, and physical function. A lower value corresponds to an improvement.

Abbreviations: LAFI score, Lequesne-Algo functional index score; NSAIDs, non-steroidal anti-inflammatory drugs; OA, osteoarthritis

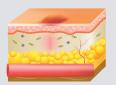




Proteolytic enzymes in Wobenzym® enhance and accelerate the natural immune response and inflammatory processes, strengthening the selfhealing processes







SYMPTOMS OF ACUTE INFLAMMATION CAUSE LONG-LASTING DISCOMFORT, LOSS OF FUNCTION, AND DECREASED MOBILITY, WHICH HARM SOCIAL WELL-BEING AND DELAY RETURN TO WORK AND SPORTS²³⁻²⁸

BY REDUCING PAIN AND SWELLING, WOBENZYM® SUPPORTS A FASTER RETURN TO WORK AND TRAINING ACTIVITIES AFTER TRAUMA AND MAY IMPROVE QUALITY OF LIFE AND SOCIAL WELL-BEING^{16,18-20}

^{*}Open trial conducted on Phlogenzym which has the same composition as Wobenzym® with regards to active ingredients. Reference comparator was a standard anti-oedematous drug based on aescin

NSAIDS ARE COMMONLY USED TO MANAGE THE SYMPTOMS OF CHRONIC AND ACUTE INFLAMMATION. BUT CAN BE ASSOCIATED WITH SEVERE SIDE-EFFECTS, PARTICULARLY WITH LONG-TERM USE



The chronic use of NSAIDs is associated with an increased risk of gastrointestinal and cardiovascular complications, 29-32 which are extremely costly to prevent and manage^{32,33}

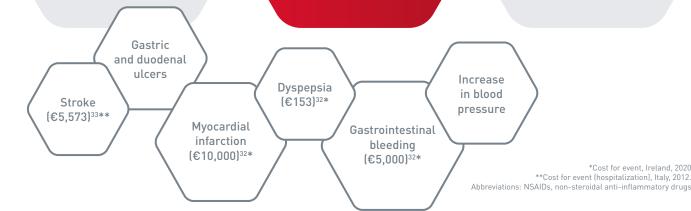


Wobenzym®, having no severe side effects. potentially provides savings for both the healthcare system and patients



NSAIDs can be detrimental to the post-injury natural healing process^{26,34}

NSAIDs use may be associated with extended healing times in post-surgical settings^{21,35,36}



REFERENCES

- Bolten W.W., et al., J. Arthritis 2015: p. 251521.

- Akhtar N. et al., Clin Rheumatol 2004;23(5) 410-5
- 5. Klein G. et al., Clin Exp Rheumatol, 2006;24(1):25-30
- Nuesh E et al., Bmj 2011; 342
- 8. Woolf A et al., Bulletin of the who 2003;81 646-656
- 9. Barbour K et al., Arthritis Rheumatol 2015;67(7) 1798-805
- 10. Gretebeck KA, et al., J Phys Act Health. 2019;16(6):461-469.
- 11. Boonen S, et al., Osteoporos Int. 2004;15(2):87-94
- 12. Litwic A et al., British medical bulletin, 2013. 105(1): p. 185-199.
- 14. Conaghan, P.G., et al., Rheumatology, 2015. 54(2): p. 270-277.
- 15. Gore, M. et al., J Med Econ, 2011. 14(4): p. 497-507.
- 16. Kamenícek V, et al., Acta Chir Orthop Cech. 2001;68(1):45-49.
- 17. Tavares-Mendes et al., Medi, patolog y cirugia 2019;24(1) 61 18. Brown S. et al., Plast Reconstr Surg 2019;114(1) 237-44

- 19. Golezar S, Iranian Red Crescent Medical Journal 2016;18(3)
- 20. Shetty V., J. of Oral and Maxill. Surgery 2013;71(1) 1261-1267
- 22. Baumuller M, Prakt. Sport-Traumat. Sportmed 1994;10 171-178
- 23. Phillips C et al., J. oral and maxill. Surg. 2008;66(10) 2110-2115
- 24. Yaedu R et al., Edema-Diagnosis and Treatment 2018
- 25. Stephens J. et al., Rheumatology 2003;42(3)
- 26. Guo S., Journal of dental research 2010;89(3) 219-229
- 27. Moreira N. et al., Apunts. Med.Esport 2014;49(184) 123-138
- 28. Ardern C et al., British j. of sports med.2016;50(14) 853-864
- 29. Brooks P. Am J Med 1998;104(3a) 9S-13S; 21S-22S
- 30. Roth S et al., Arch Intern Med 1987;147(12) 2093-100
- 31. Trelle S et al., BMJ 2011;342 c7086
- 32. Moriarty F et al., BMJ open 2019;9(1) 33. Fattore G et al., BMC Neurol 2012;12 137
- 34. Khalil H *et al.*, Inter. wound j. 2017;14(6) 1340-1345
- 35. Urso M.I. J Appl Physiol 2013; 115(6) 920-8
- 36. Tscholl P.M. Dtsch Z Sportmed 2014;65(2) 34-37



Valid Insight, Kemp House 152 City Road. London, EC1V 2NX, United Kingdom

©2021 Nestle Health Sciences

All rights reserved throughout the world and in all languages No part of this publication may be reproduced, transmitted or stored in any form or by any means either mechanical or electronic, including photocopying, recording, or through an information storage and retrieval system, without the written permission of the copyright holder

Although great care has been taken in compiling the content of this publication, Valid Insight is not responsible or in any way liable for information contained or for any errors, omissions or inaccuracies, or for any consequences arising therefrom. Provided as a service to healthcare professionals by Nestlé Health Science

STRENGTH, STRATEGY, SOLUTION: